

#### Overview

Survey title Staff Survey Craigie Heights PS 18

Report title Distribution - single

Organisation name Craigie Heights Primary School

Generation time & date 1:58PM - 02 May 2018

Generated by Jen Graffin

Distribution name Staff Survey Craigie Heights PS 18 - 12/03/2018 2:32 PM

2018 School year 20 Num of online responses 0 Num of manual responses

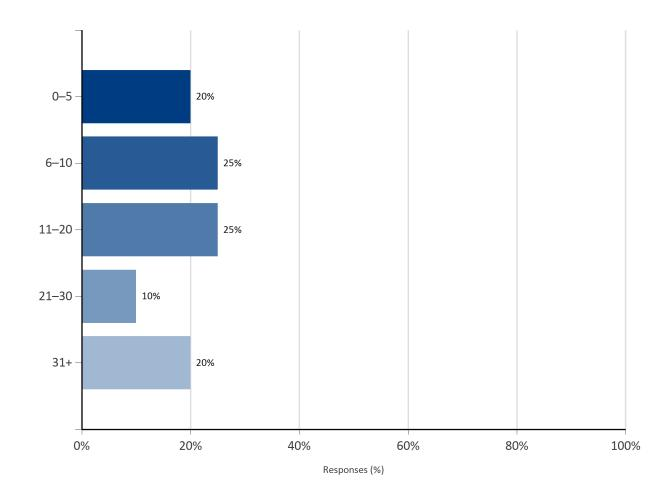






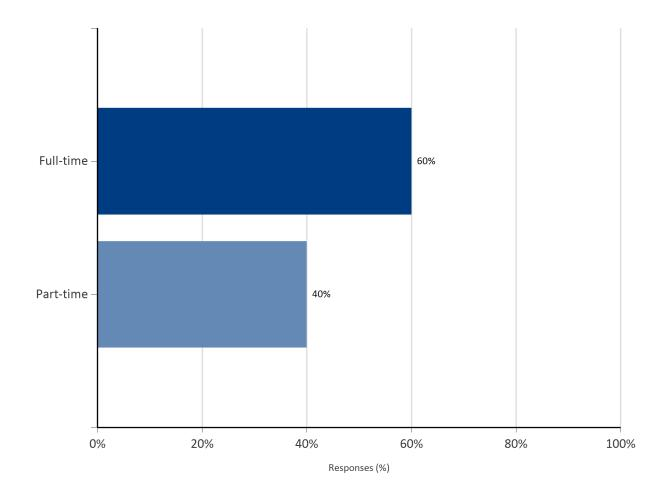


## 1 . How many years have you been working in schools?



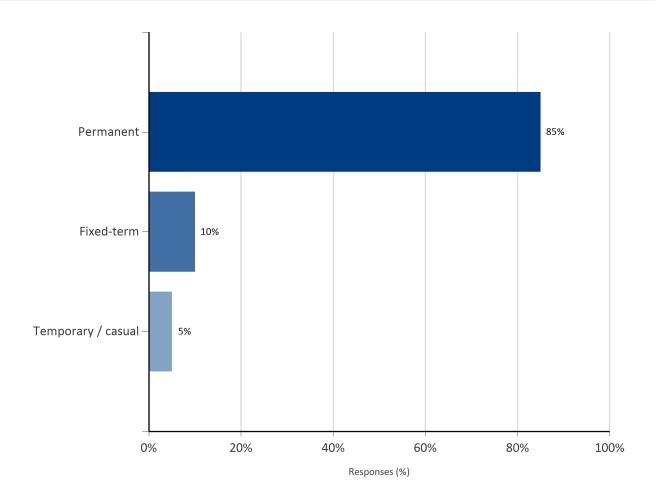
	0-	-5	6-10		11-20		21-30		31+	
	Num	%	Num	%	Num	%	Num	%	Num	%
Number	4	20%	5	25%	5	25%	2	10%	4	20%

# 2 . Are you a full-time or part-time employee?



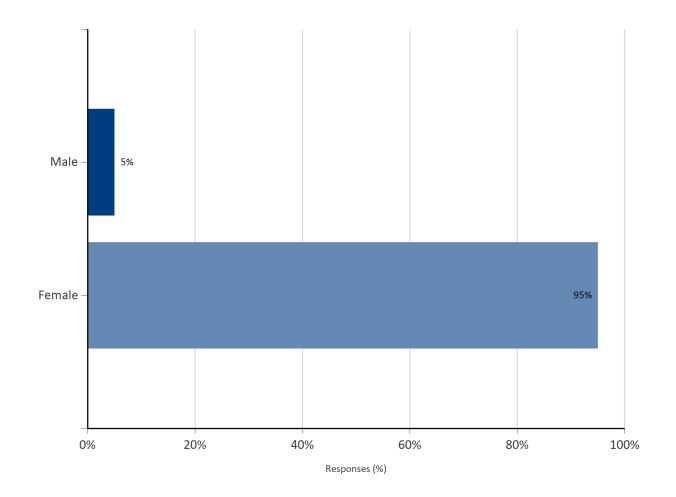
	Full-	time	Part-	-time
	Num	%	Num	%
Number	12	60%	8	40%

## 3 . Which category best describes your employment?



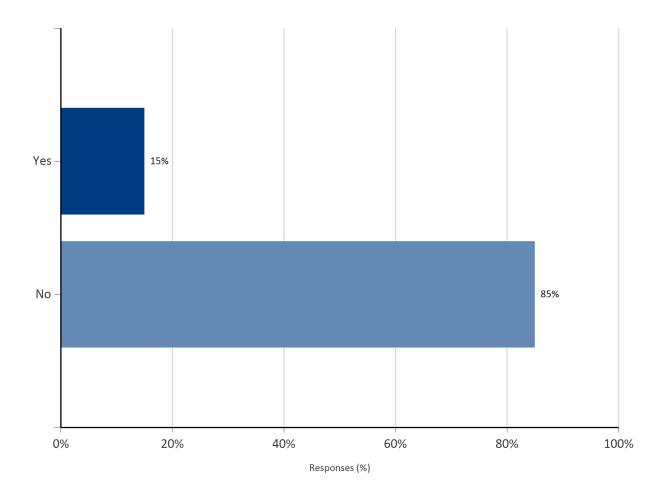
	Perm	anent	Fixed	-term	Temporary / casual		
	Num	%	Num	%	Num	%	
Number	17	85%	2	10%	1	5%	

# 4 . Are you male or female?



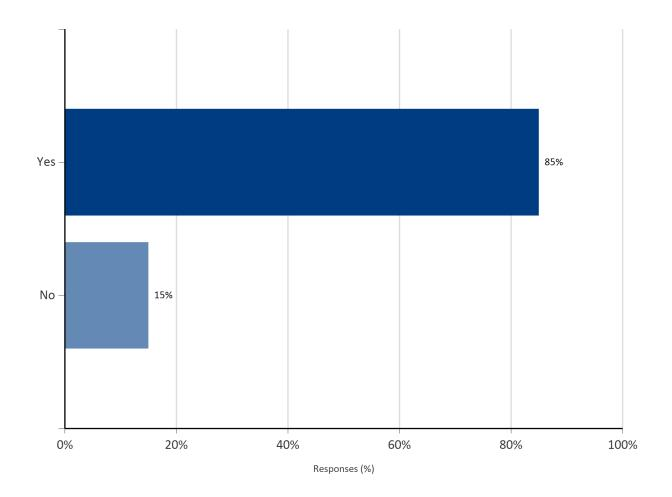
	Ma	ale	Female			
	Num	%	Num	%		
Number	1	5%	19	95%		

## 5 . Are you currently employed in a school leadership position?



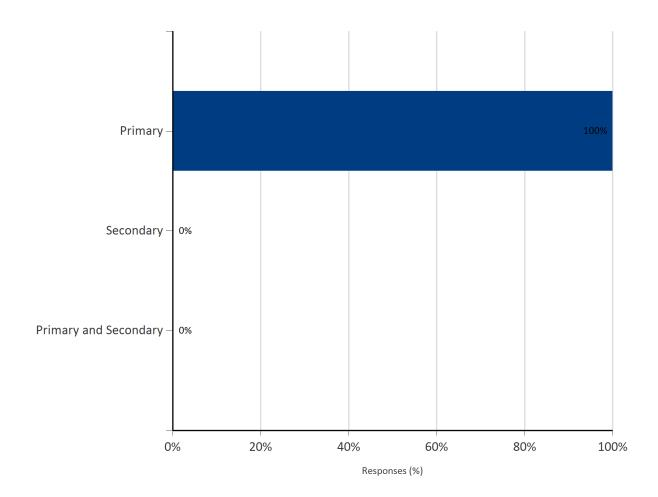
	Ye	es	No		
	Num	%	Num	%	
Number	3	15%	17	85%	

# 6 . Does your role in the school include teaching?



	Ye	es	No			
	Num	%	Num	%		
Number	17	85%	3	15%		

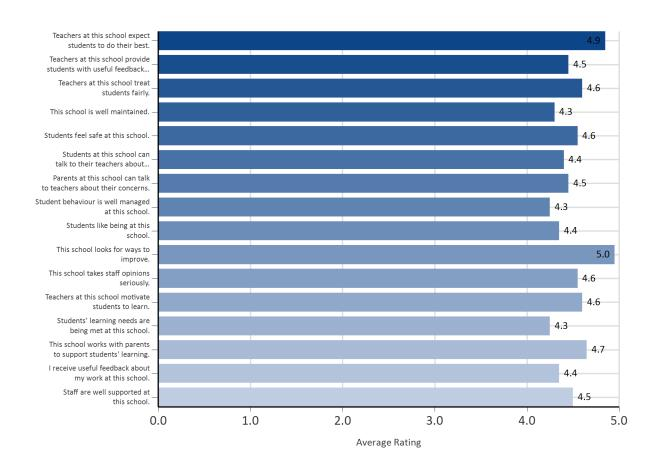
## 7 . Which education level do you teach?

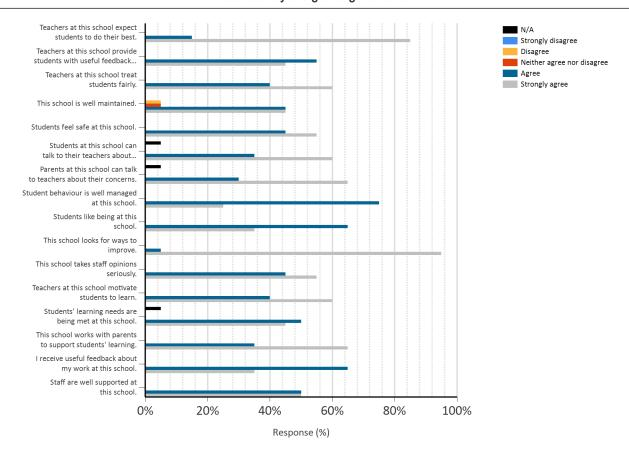


	Prin	nary	Seco	ndary	Primary and Secondary		
	Num	%	Num	%	Num	%	
Number	19	100%	-	-	-	-	

#### 8. Please rate the items below

Rating	Score
Strongly agree	5
Agree	4
Neither agree nor disagree	3
Disagree	2
Strongly disagree	1
N/A	Null





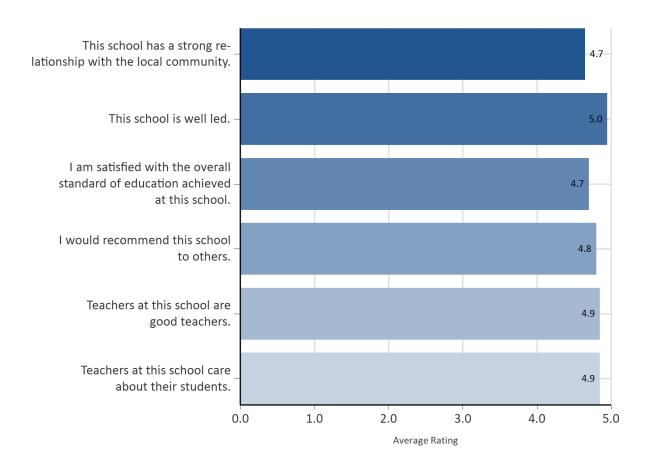
	N	/A	Stro					Neither agree nor disagree		Agree		Strongly agree	
	Num	%	Num	%	Num	%	Num	%	Num	%	Num	%	
Teachers at this school expect students to do their best.	-	-	-	-	-	-	-	-	3	15%	17	85%	
Teachers at this school provide students with useful feedback about their school work.	-	-	-	-	-	-	-	-	11	55%	9	45%	
Teachers at this school treat students fairly.	-	-	-	-	-	-	-	-	8	40%	12	60%	
This school is well maintained.	-	-	-	-	1	5%	1	5%	9	45%	9	45%	
Students feel safe at this school.	-	-	-	-	-	-	-	-	9	45%	11	55%	
Students at this school can talk to their teachers about their concerns.	1	5%	-	-	-	-	-	-	7	35%	12	60%	
Parents at this school can talk to teachers about their concerns.	1	5%	-	-	-	-	-	-	6	30%	13	65%	
Student behaviour is well managed at this school.	-	-	-	-	-	-	-	-	15	75%	5	25%	
Students like being at this school.	-	-	-	-	-	-	-	-	13	65%	7	35%	
This school looks for ways to improve.	-	-	-	-	-	-	-	-	1	5%	19	95%	
This school takes staff opinions seriously.	-	-	-	-	-	-	-	-	9	45%	11	55%	

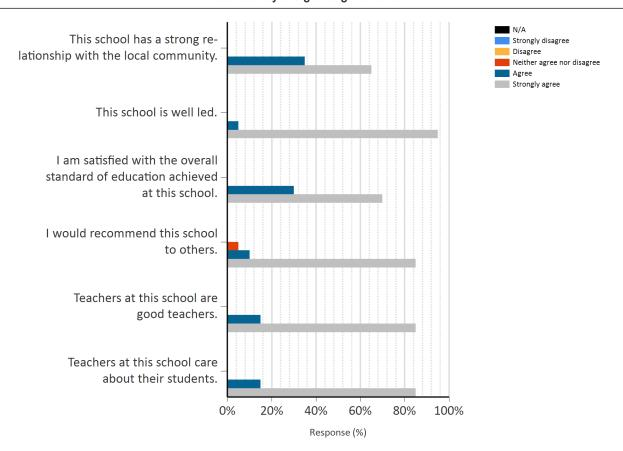
### Staff Survey Craigie Heights PS 18

Teachers at this school motivate students to learn.	-	-	-	-	-	-	-	-	8	40%	12	60%
Students' learning needs are being met at this school.	1	5%	-	-	-	-	-	-	10	50%	9	45%
This school works with parents to support students' learning.	-	-	-	-	-	-	-	-	7	35%	13	65%
I receive useful feedback about my work at this school.	-	-	-	-	-	-	-	-	13	65%	7	35%
Staff are well supported at this school.	-	-	-	-	-	-	-	-	10	50%	10	50%

#### 9. Please rate the items below.

Rating	Score
Strongly agree	5
Agree	4
Neither agree nor disagree	3
Disagree	2
Strongly disagree	1
N/A	Null





	N	'A	Strongly disagree		Disagree		Neither agree nor disagree		Agree		Strongly agree	
	Num	%	Num	%	Num	%	Num	%	Num	%	Num	%
This school has a strong relationship with the local community.	-	-	-	-	-	-	-	-	7	35%	13	65%
This school is well led.	-	-	-	-	-	-	-	-	1	5%	19	95%
I am satisfied with the overall standard of education achieved at this school.	-	-	-	-	-	-	-	-	6	30%	14	70%
I would recommend this school to others.	-	-	-	-	-	-	1	5%	2	10%	17	85%
Teachers at this school are good teachers.	-	-	-	-	-	-	-	-	3	15%	17	85%
Teachers at this school care about their students.	-	-	-	-	-	-	-	-	3	15%	17	85%